

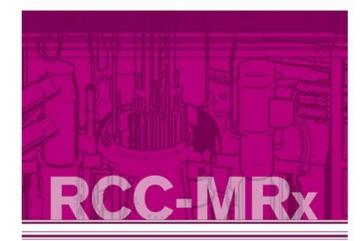
ONGOING DEVELOPMENT ACTIVITIES FOR RCC-MRx AND ITS ENLARGEMENT TO DIFFERENT GEN IV SYSTEMS.

K.-F. Nilsson, JRC; C. Pétesch CEA/AFCEN, SNETP Forum, June 02, 2022

Joint Research Centre

Activities I will refer to:

- CEN WORKSHOP 064 PHASE 3 "Design and construction codes for Gen II, III and IV nuclear facilities", PG2 — Mechanics Gen IV and innovative reactors
- Pre-normative research projects: EERA JPNM and EURATOM



Design and Construction Rules for Mechanical Components of Nuclear installations



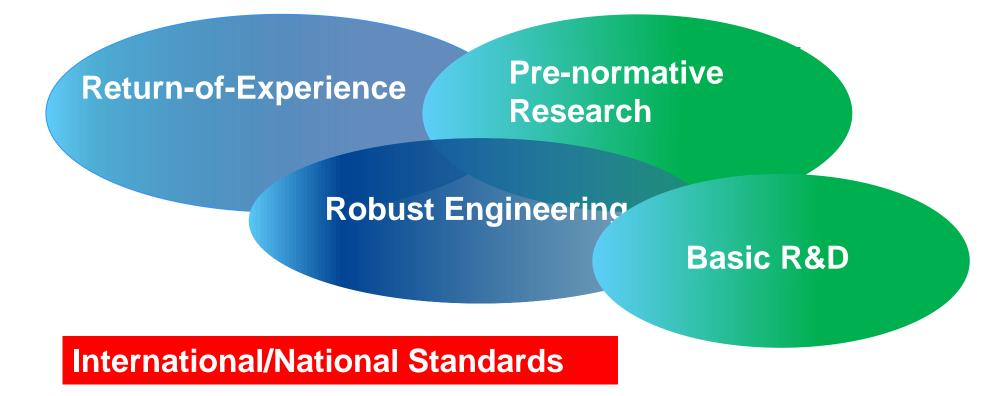
 GIF – Advanced Manufacturing & Materials Engineering Task Force

> I only refer to activities where I have been directly involved. Thus, e.g. not the AFCEN RCC-MRx committee internal work.





Basis & Targets for Nuclear Design Codes

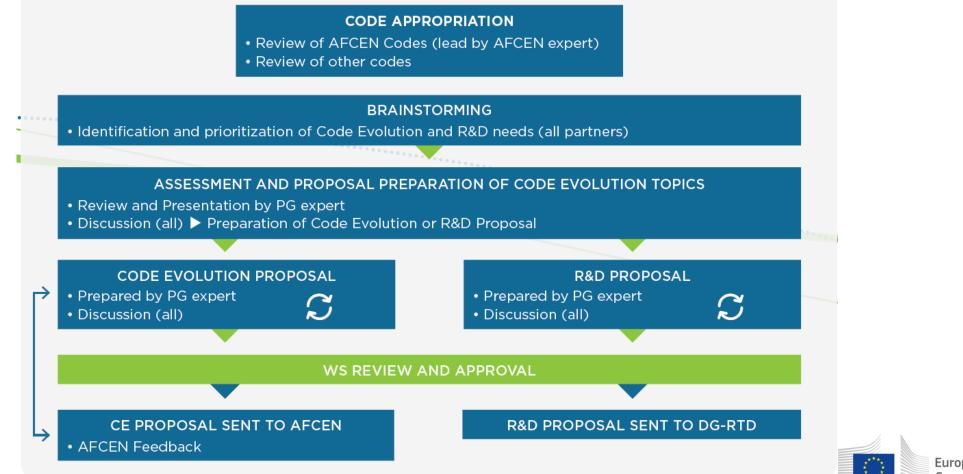


IAEA Safety Standards Safety of Nuclear Power Plants: Design Specific Safety Requirements No. SSR-2/1 4.16. Where an <u>unproven design</u> or feature is introduced or where there is a departure from an established engineering practice, safety shall be demonstrated by means of appropriate <u>supporting research programmes</u>, <u>performance tests</u> with specific acceptance criteria or the examination of operating experience from other relevant applications.



CEN WS064 Objectives

- Identify Code Evolution needs for the Innovative nuclear reactors
- Propose: Code Evolution and/or pre-normative R&D proposals or other supporting documents



CEN WS064 Output (Phase 2 & 3)

R&D Proposals (7)

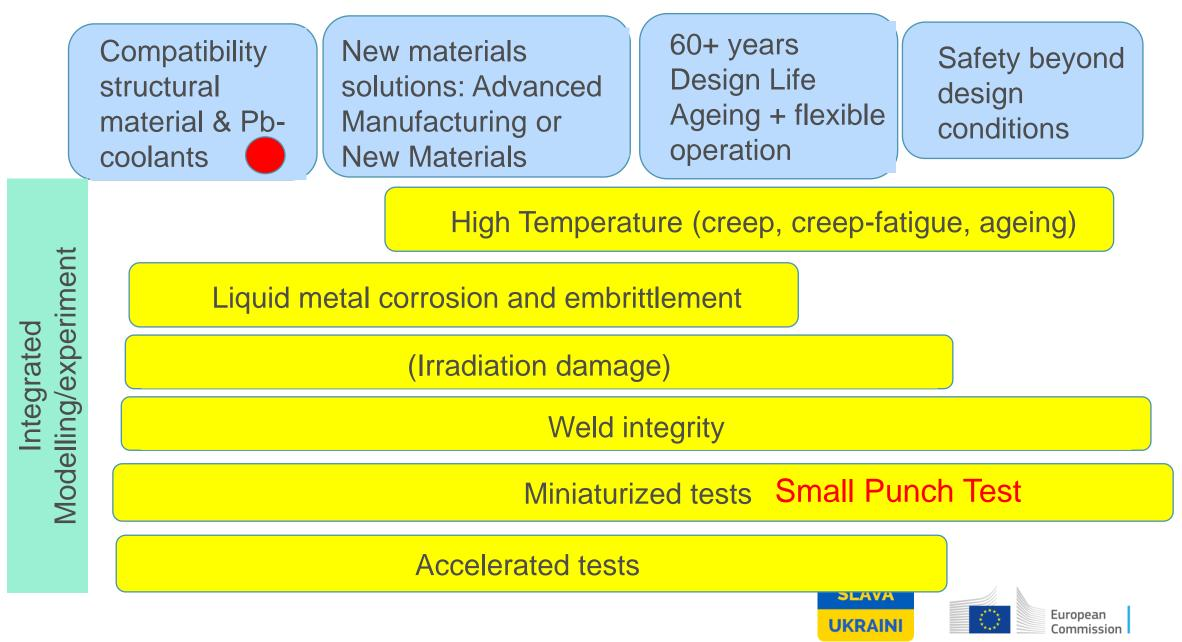
- HLM Compatibility
- 60 years design life
- Irradiated characteristics Adv. Reactors
- Weld design creep & creep-fatigue
- Design rules creep/relaxation/fatigue
- Protective coatings & surface Alloys for HLM
- Small Punch Test

Code Evolution Proposal (14)

- HLM Compatibility
- Negligible creep
- Extension of Temperature ranges for mechanical properties
- Extension of creep data
- Multiaxial Tubeshet analysis
- Re-introduction 304LN
- Small Punch
- Creep-fatigue Design Rule cyclic softeining
- Weld data and processes (4)
- Compliance ASME NQA-1



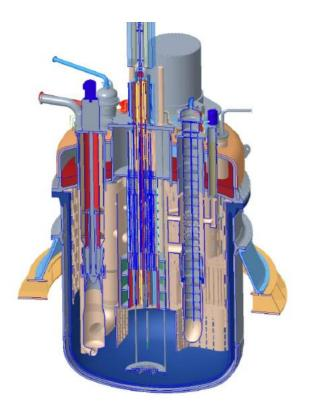
Code Evolution & pre-normative research topics



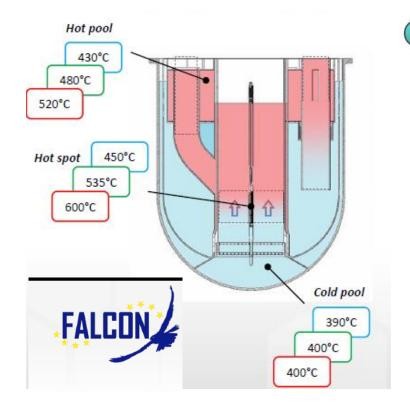
Digitalization

Heavy Liquid Cooled Nuclear Systems European projects

MYRRHA – Lead-Bismuth Accelerated Driven System SCK-CEN, Belgium



European LFR Reactor ALFRED Demonstrator \rightarrow FOAK, FALCON (e.g. ENEA, ANSALDO)



SEALER: SMR LFR, Sweden



LeadCold & SMR AB



Needs to design & licence lead cooled reactors

- Liquid Lead is an aggressive environment.
- Key Degradation mechanisms:
 - Liquid Metal Embrittlement (tensile, fracture toughness, creep, fatigue);
 - Corrosion, erosion.
- To license the HLM reactors we need to demonstrate good compatibility between the HLM coolant and components/material.
- Or in other words demonstrate fit-for-purpose.



RCC-MRx AFCEN Design Code for Innovative Reactors 2018 Edition (CEN WS 064 Code Evolution Proposal Phase 3)

RDG 2321 Use of the Code in innovative coolant environment

The operator (Prime Contractor) should follow the recommendations hereafter in order to insure structural integrity under operating conditions (mainly coolant chemistry):

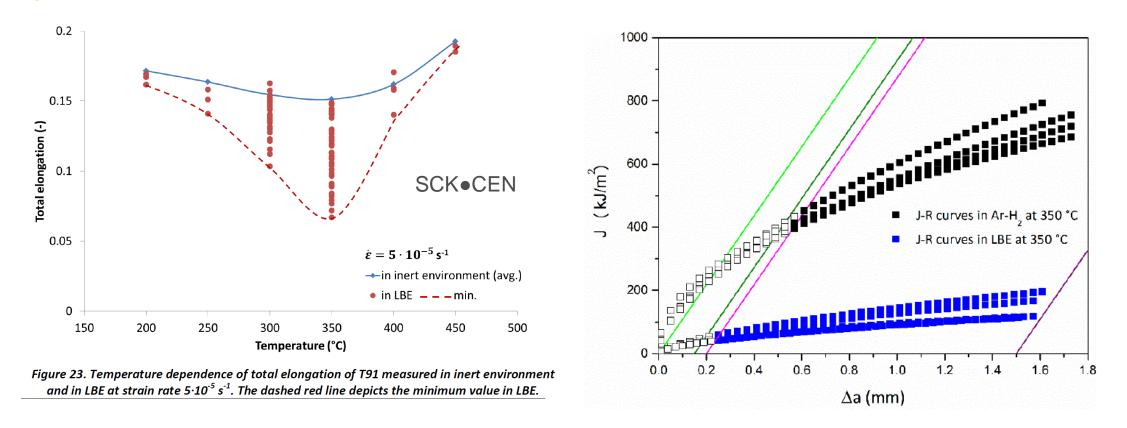
- 1) The chosen material, in the chemistry controlled coolant, has the same behaviour as in air except for the depletion of the corrosion allowance,
- 2) All failure modes inside or outside of the design Code shall be identified and addressed, flaws, local corrosion and local thinning will be detected before defects become critical(*), assuming a limited corrosion speed,
- 3) The requested coolant parameters (composition, pressure, temperature, circulation speed...) will be satisfied all over the systems,
- 4) Failure of the chemistry control system that could cause high speed corrosion is detected and the grace time is sufficient to take corrective action.
- 5) These are satisfied including accepted and probable variations of both structural material and coolant.



Test programme Liquid Metal Embrittlement



MATTER 2010 -2015: Ferritic-Martensitic steel, Grade 91, Reference material



In the MATTER project 2011 – 2015, it was shown that Grade 91 suffers from Liquid Metal Embrittlement in contact with Lead-Bismuth Eutectic and therefore excluded as reference material also for lead

UKRAIN

Commission

GEMMA Project (2017 – 2021)

- Austenitic steels, e.g. 316L, appear to be corrosion resistant and not susceptible to Liquid metal Embrittlement (LME)
- How about the welds as they may contain ferrite?
- Objective:
 - Assess the compatibility for liquid lead with austenitic welded plates by a Test Programme
 - → Basis for Engineering Data & Design Rules → first steps for RCC-MRx Design Code

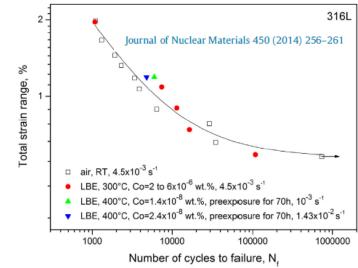


Fig. 6. Fatigue endurance of 316L tested in LBE at 300 and 400 °C, compared to air tests conducted at RT.

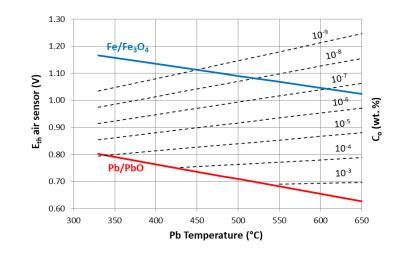
316L austenitic steels show very limited LME and good fatigue properties



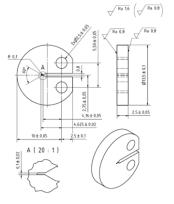


Experimental challenges testing in lead

- Indirect Measurement of specimen deformation (all);
- Use of sub-sized specimen (FT, creep) SSRT);
- Non-inspectability of specimen (FT);
- Controlling the lead conditions, e.g. oxygen content (all);
- Pre-exposure conditions (SSRT, FT)?







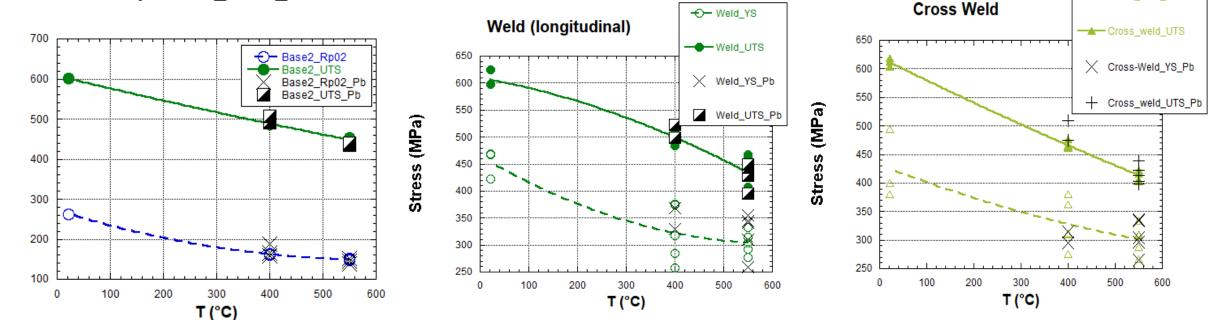




GEMMA: SSRT 316L-TIG (ENEA)

Comparison_Base_Pb

Stress (MPa)



- No LME on yield stress, ultimate strength or ductility
- Larger scatter for weld than for base material
- Over-matched weld $(R_{p02}(weld) > R_{p02}(BM))$

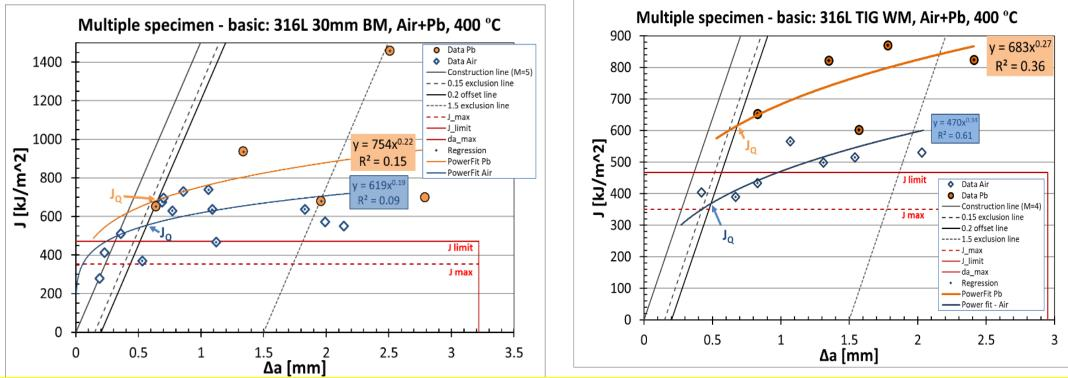


-A- Cross_weld_YS

GEMMA: Fracture Toughness – 316L – TIG (CVR)

Base material

Weld material



Fracture toughness 316L/15-15Ti BM/WM


- Clear tendency for higher fracture toughness in Pb than air
- All crack growth resistance, and most initiation (J_{Ω}) , are non-valid due to
 - high fracture toughness
 - small specimen size and
 - high ductility
- Large scatter in multi-specimen evaluation due to deviation of initial crack shape but also loading and material inhomogeneity

Liquid Metal Embrittlement – RCC-MRx


- According to "RDG 2321 Use of Code in innovative coolant environment"
 - Liquid Metal Embrittlement (LME) LBE/ P91 F-M steel → Ruled out
 - No sign of LME for Pb for LBE/316L Tensile/fracture/fatigue → Needs some further verification to be conclusive

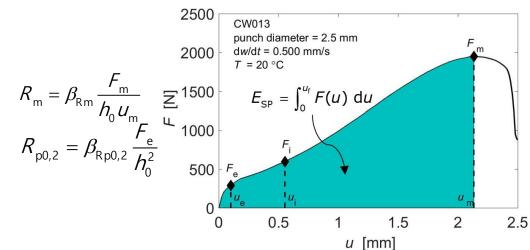


Small Punch Test – EN 10371:2021





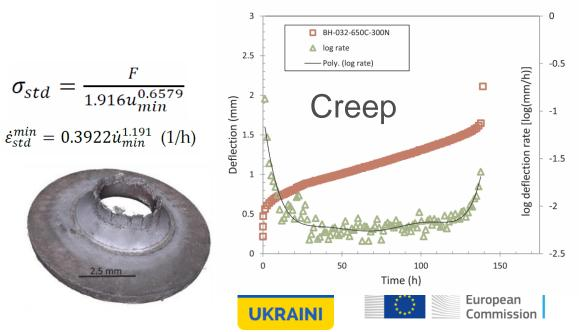




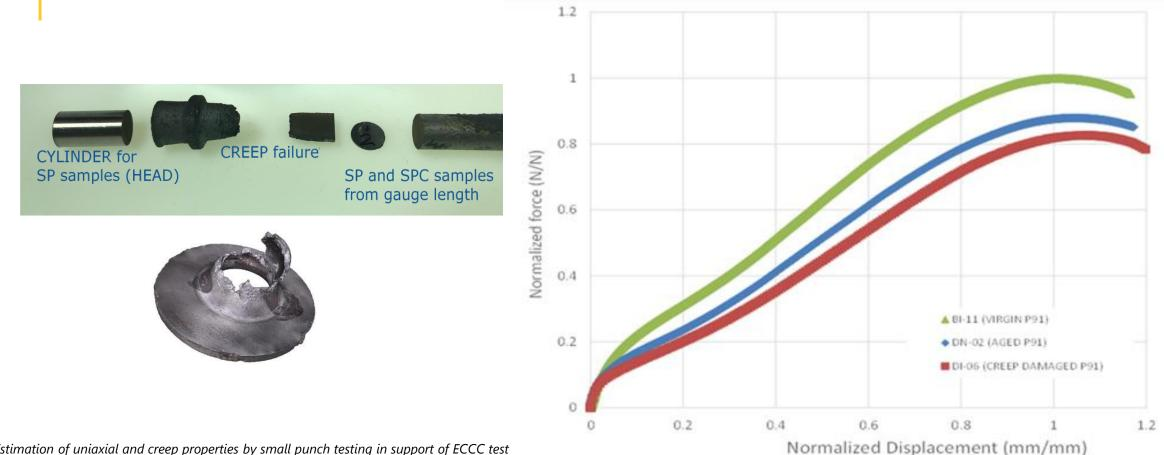
2.5 mm

Materials Science & Envineering A 731 (2018) 161–172

Tensile



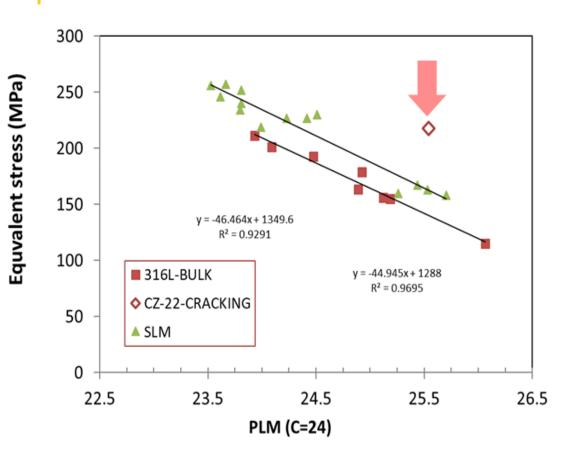
Application: 316L – Rating: virgin/Aged/creep damaged



Estimation of uniaxial and creep properties by small punch testing in support of ECCC test programmes, S. Holmström et al. 2021 - ECCC - 5th International ECCC Creep & Fracture VIRTUAL Conference



Application: Creep Life – 316L Add. Manuf. vs traditional





316L (standard fabrication)

316L SLM (Additive manufactured)

Estimation of uniaxial and creep properties by small punch testing in support of ECCC test programmes, S. Holmström et al. 2021 - ECCC - 5th International ECCC Creep & Fracture VIRTUAL Conference



RCC-MRx Code Evolution - Small Punch Test



 R&D Proposal for further applications – e.g. can we use SP to determine specific material properties? + other applications



New Materials Solutions

- CEN WS 064: Guide for Introducing a New Material in the RCC-MRx Code — Extension of the Requirements & Recommendations for materials data RCC-MRx (Appendix 3 base material) to also include welds (Appendix 9)
- Discussions on Additive Manufacturing → waiting for outcome of NUCOBAM project (next presentation)
- Discussion Inclusion of Aluminum Forming Steels (AFA) austenitic steels for LFR/SMR reactors in RCC-MRx (Swedish Sealer)

The main challenge is to reduce the time from development to deployment

- → Accelerate the qualification of nuclear reactor material and components;
- paradigm shift: Digitalization & AI, sensors, integrated modelling & experiments, accelerated & miniature testing, new design criteria...?
 SLAVA

afcen

Guide for introducing new material in the RCC-MRx

Requirements and recommendations for obtaining the data necessary preparing the Properties Groups for the materials in Appendix A3 and Appendix A9 of the RCC-MRx

European

Keep in touch




EU Science Hub: ec.europa.eu/jrc

@EU_ScienceHub

EU Science Hub – Joint Research Centre

EU Science, Research and Innovation





Thank you



© European Union 2021

Unless otherwise noted the reuse of this presentation is authorised under the <u>CC BY 4.0</u> license. For any use or reproduction of elements that are not owned by the EU, permission may need to be sought directly from the respective right holders.

